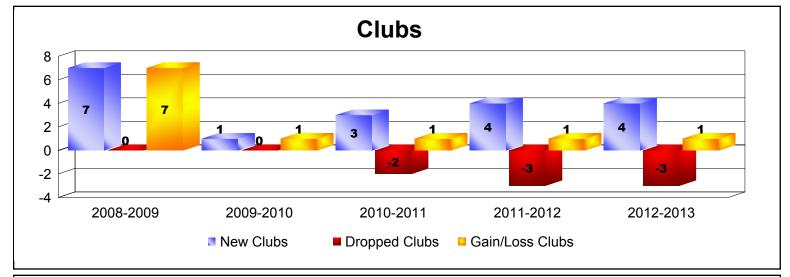
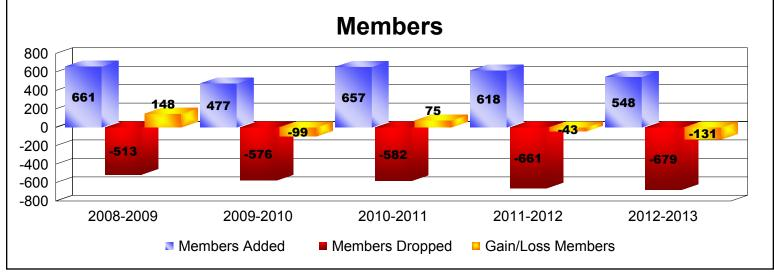
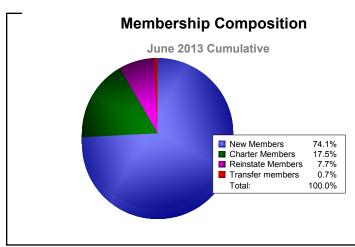
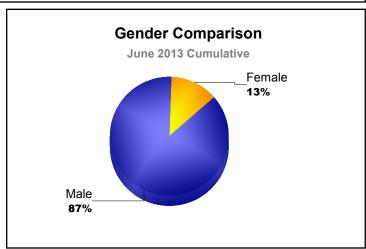
District 356 B As of June 2013 Cumulative

Year	New Clubs	Dropped Clubs	Gain/ Loss Clubs	New Members	Charter Members	Reinstate Members	Transfer Members	Total Member Added	Total Members Dropped	Gain/ Loss Members
2008-2009	7	0	7	463	183	13	2	661	-513	148
2009-2010	1	0	1	430	34	13	0	477	-576	-99
2010-2011	3	-2	1	548	85	19	5	657	-582	75
2011-2012	4	-3	1	447	140	27	4	618	-661	-43
2012-2013	4	-3	1	406	96	42	4	548	-679	-131
Average	4	-2	2	459	108	23	3	592	-602	-10









MBR0065 Page 1 of 1 9/12/2013 11:20:27AM